WHAT IS 6X

6X The 100% Natural Fertiliser is everything you need for growing success all around the garden in one bag! Ideal for all flowers, shrubs, vegetables, lawns, outdoor pot plants trees and roses. It is not a factory produced fertiliser: it is farmyard manure in its modern form (hence, will vary from batch to batch in texture, colour, density & aroma!).

6X boosts garden life and encourages the earthworm population. 6X is thoroughly composted, heat sterilised and milled to produce a weed and bug free, loose texture which is pleasant and easy to use.

6X The 100% Natural Fertiliser provides humus – vital for healthy plant growth and although it contains no additives whatsoever, it is six to eight times richer than old fashioned farmyard manure and has trace elements – so essential for healthy plants.

6X The 100% Natural Fertiliser feeds the soil rather than the plant. The rate of application, therefore, depends on your soil. Any amount will have a positive effect. Within reason, it is virtually impossible to add too much. Be sure to mix 6X thoroughly with the soil and avoid contact between unmixed manure and young delicate plants as, in common with any high nitrogen feed, it will be too rich. This could initially set back very young plants if not properly mixed and watered in. Plants only obtain their nourishment via their roots and therefore ALWAYS WATER WELL AFTER APPLICATION.

Never apply lime and 6X at the same time. Allow at least three weeks and some wet weather after applying the lime.

COVERAGE

The application rates quoted are for use as a rough guide. For general digging, feeding and ground preparation, one sack will treat about 75 sq. metres of ground (90 sq. yds). For lawns allow about 184 sq. metres (220 sq. yds) per sack.

PRECAUTIONS

of recyclable polythene.

6X can be stored from one season to the next, but if storing for later use, protect bags from direct rain as it will be absorbed through the 'micro-holes' in the neck of the bag. Partially used bags should be closed tightly and store in a cool dry place. As with all garden products, sensible precautions should be taken: use gloves, wash hands after use, wash vegetables before eating, etc. Store only in the original bag and keep tightly closed and in a safe place. Safely dispose of the bag when empty. It is made

If you are allergic to chickens or feathers, avoid directly handling 6X Manure or breathing the dust.

Some pets like to eat manure and, whilst eating 6X will not normally cause a problem, it should be discouraged particularly in pets with a delicate digestion.

Analysis

Compound Fertiliser containing organic material 3 2.5 2 UK Total Nitrogen (N)

Total Phosphorus Pentoxide (P₂O₅) 2.5% (1.1% P) Of which, soluble in water 2.2% (1.0% P) Total Potassium Oxide (K₂O) 2% (1.6% K)

Low Nutrient Fertiliser containing organic material 3 1.1 1.6

Total Nitrogen (N) 3% Phosphorus (P) soluble in water 2.2% (1.0% P)

Soluble in mineral acids only 2.5% (1.1% P) Total Potassium (K) 1.6%

LAWNS

Sprinkle 70-100 g/m² (2-3 oz/sq yd), brush in well and water. Do this occasionally through the growing season to give your lawn a rich green sward.



CLAY BREAKING AND SOIL CONDITIONING

A good liberal dressing of 140-200 g/m² (4-6 oz per square yard) applied in the Autumn will help heavy clay by adding humus, and light soil to retain moisture, putting goodness back into the soil.

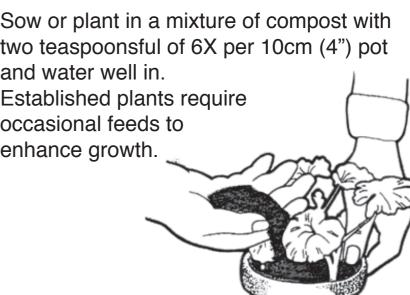


SEED SOWING

Prepare seed bed and sprinkle 35 g/m² (1 oz per square yard), rake well in. When seeds are well established a further sprinkling can be applied as needed, to continue vigorous growth.

IRL

AAAAAAAAAAA POT PLANTS, HANGING BASKETS AND WINDOW BOXES



SEED TRAYS AND POTTING

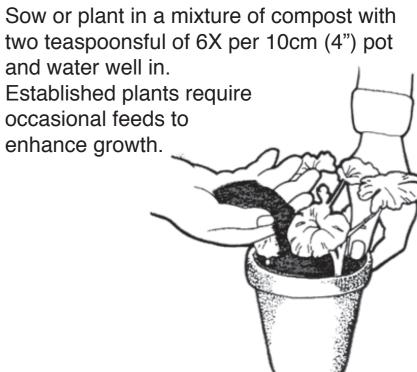
One part 6X to 25 parts peat or loam mixed well in, will give plants vigorous root systems for strong healthy growth.



TRANSPLANTING

Rake in 140-170 g/m² (4-5 oz per square yard) two weeks prior to planting. This will give plants a rich food bank to continue vigorous growth.






VEGETABLES AND FRUIT

A liberal spreading of 140-170 g/m² (4-5 oz per square yard), throughout the growing season as required, prior to rain or water well in.



COMPOSTING

Spread 200 g/m² (6 oz per square yard) between layers of garden or kitchen waste to activate heat, thus providing a rich compost.



LIQUID FEED

Soaking a punctured bag full of 6X in water as a `teabag' will produce a liquor ideal for greenhouse plants and for treating a larger area than using the manure in its dry form. The remaining sludge is also suitable for spreading on the soil as a mulch.


FLOWERS

As per seed sowing, prepare bed or border with a sprinkling of 35 g/m² (1 oz per square yard), rake or fork well in. A further sprinkling around the base of plants occasionally through the growing season will give abundant growth.

6X is a registered trademark of Vitax Ltd

ROSES

Use two or three handfuls to each rosebush when planting, one or two handfuls for established bushes when the buds begin to swell and again before the second flush of blooms.



RHODODENDRONS, AZALEAS, CAMELLIAS AND ERICAS.

6X has no added lime making it suitable for lime haters. It can be mixed with peat and spread around established plants.



Vitax Limited, Owen Street, Coalville, Leics LE67 3DE Tel: 01530 510060 Email: info@vitax.co.uk Web: www.vitax.co.uk







